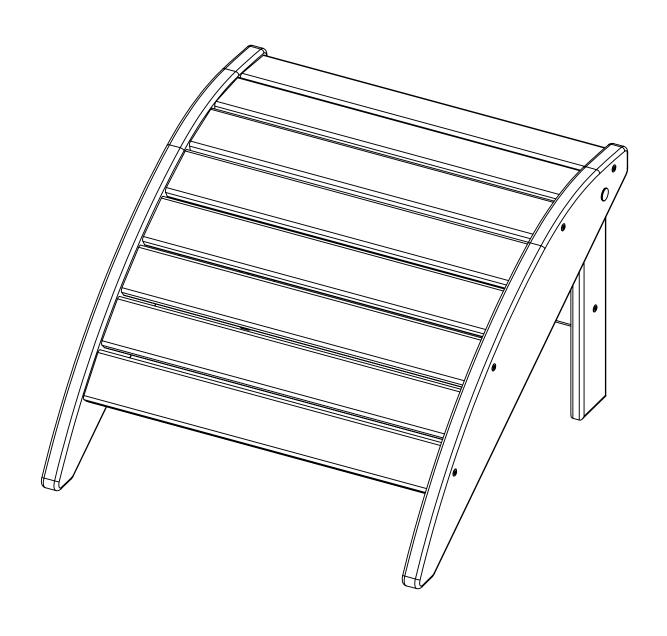
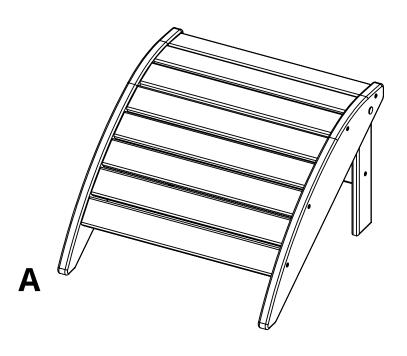
breezesta™

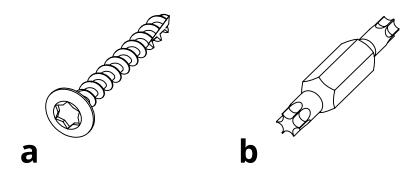
LEISURE FOOTREST

AD-0109





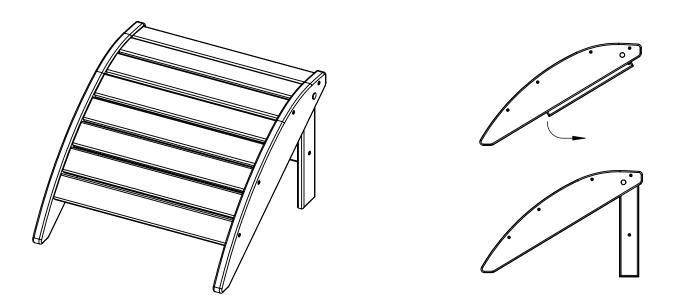
PARTS				
PART	DESCRIPTION	PART NO.	QTY	
Α	BASE ASSEMBLY	SA-00145	1	



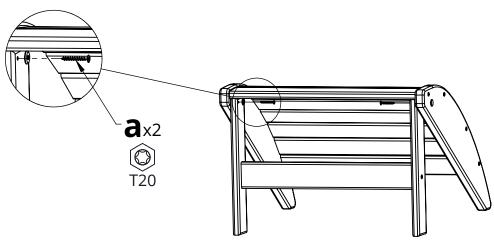
HARDWARE				
PART	DESCRIPTION	PART NO.	QTY	
а	#8 X 1-1/2" TORX SCREW	H-0000-S815	2	
b	T20 & T25 TORX BIT	H-0000-CTD	1	

Suggested Tools: Drill

Please read entire instructions before beginning



1. Remove Part A from the box and pivot the legs down as shown



2. Secure the legs with Hardware a