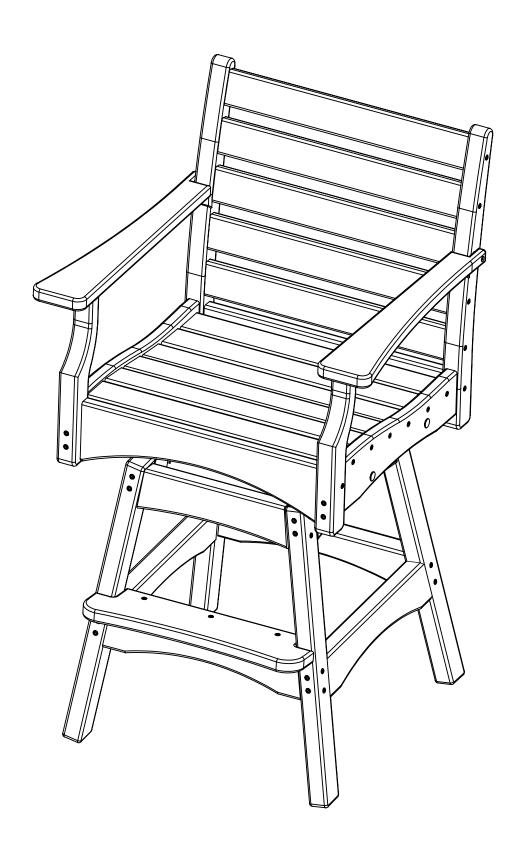
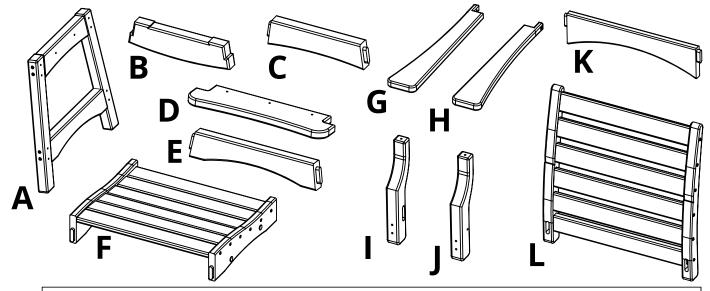
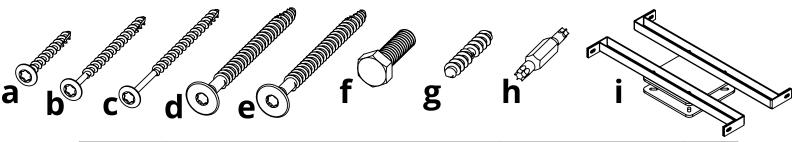
## breezesta™

## PIEDMONT BAR SWIVEL CHAIR PT-0603



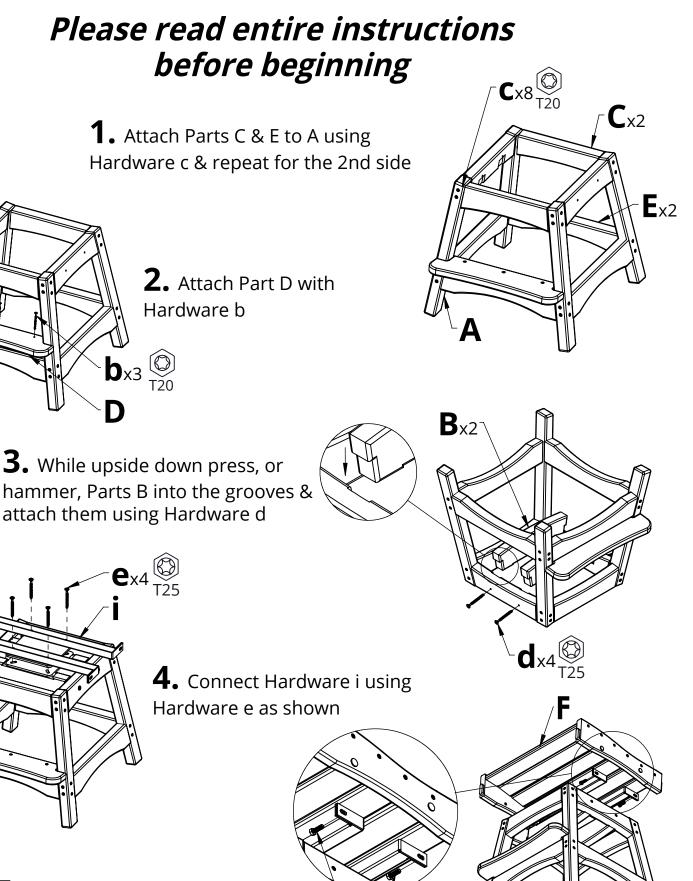


PARTS				
PART	DESCRIPTION	PART NO.	QTY	
А	BASE SIDE ASSEMBLY	SA-00231	2	
В	SWIVEL SUPPORT	PRT-00411	2	
С	BASE SPREADER	PRT-00410	2	
D	FOOTREST	PRT-00428	1	
Е	BOTTOM BASE SPREADER	PRT-00425	2	
F	SEAT ASSEMBLY	SA-00229	1	
G	LEFT ARM	PRT-00417	1	
Н	RIGHT ARM	PRT-00418	1	
I	LEFT FRONT LEG	PRT-00415	1	
J	RIGHT FRONT LEG	PRT-00416	1	
K	FRONT RAIL	PRT-00414	1	
	BACK ASSEMBLY	SA-00227	1	



HARDWARE				
PART	DESCRIPTION	PART NO.	QTY	
а	#8 X 1-1/2" TORX SCREW	H-0000-S815	2	
b	#8 X 2-1/2" TORX SCREW	H-0000-S825	13	
С	#8 X 3" TORX SCREW	H-0000-S83	16	
d	1/4"-10 X 3" LAG SCREW PAINTED	H-0000-S103	4	
е	1/4"-10 X 3" LAG SCREW UNPAINTED	H-0000-S103	4	
f	1" HEX BOLT 5/16" DIA	H-0000-HB1	4	
g	DOUBLE SCREW	H-0000-DS	2	
h	T20 & T25 TORX BIT	H-0000-CTD	1	
i	PIEDMONT SWIVEL ASSEMBLY-GEN 3	H-0000-SA3	1	

Suggested Tools: Drill, Plastic Mallet, 1/2" Socket Wrench



**5.** Attach Seat Assembly (Part F) to the swivel brackets using the hardware shown.

