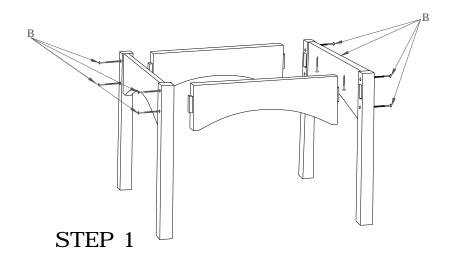
## Piedmont End Table

## BREE**ZESTA** tm

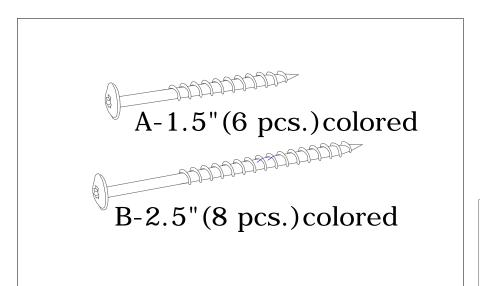
\_\_\_\_


Recycled Poly Furniture

PT-0504



Place the tenon in the Spreaders into the pockets on the side assemblies and attach using screws "B" as shown above.





Place the table top on the table base and attach using Screws "A" from the underside as shown.

LIST OF PARTS
Side Assemblies (2)
Spreaders (2)
Top Assembly (1)
Colored Screws "A" (6)
Colored Screws "B" (8)
Insert Bit Tool (1)